promesstec

resistance thermometer WTR 130

features

- resistance thermometer without neck tube and without screw in thread
- flat protective fitting without process connecting thread
- protective fitting with different clamp screw fittings adaptable
- protective fitting with different weld-in screwings adaptable
- protective fitting screwed with connection head
- available with different connection heads on DIN
- temperature resistance installed in interchangeable bar measuring insert
- measuring insert available with ceramic base or measuring transducer
- passive (connection via terminals) or with a measuring transducer
- available with:
 - digital measuring transducer DMU 100 (4..20mA 3-wire/OLED display) head transmitter KMU 100 (4..20mA 2-wire) head transmitter KMUS 100 (0..10V 3-wire)
- nead transmitter KMUS 100 (
- special designs on request

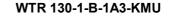
product benefits

Our WTR 130 is an immersion temperature sensor with a smooth protection fitting. This makes it suitable for use in both liquid and vapour mediums. The simple exchange of the measuring element also makes this sensor ideal for use in closed processes. High quality materials give this sensor a very high long-term durability. The WTR 130 is also available with different measuring transducers.

technical specifications

- protection fitting made of stainless steel 1.4571
- diameter 6 x 1 mm, other diameters on request
- aseptic measuring points with welded screwing possible
- temperature range: -50 °C to +400 °C (extended ranges on request)
- Deviation in operating temperature when using a transmitter







WTR 130-5-B-1A3-KMU



exchangeable measuring element



Also available with display (DMU100)



resistance thermometer WTR 130

-30 °C..+70 °C

-40 °C..+85 °C

-40 °C..+85 °C

technical data DMU 100

- operating temperature:
- operating voltage: - current requirement:
- input:
- measuring range max. - measuring span min.:
- measuring deviation:
- output:
- sensor break:
- standard configuration:
- max. permissible load:
- display:
- orientation display:
- display digits:
- display range
- configuration interface:
- electrical connection:
- configuration:

UB = 10..35 V DC 7.3 mA (UB=24V) + 4..20mA output PT1000 2-wire -100°C..+650°C 10 K <+-0.1% of the final value 4..20mA 3-wire (underflow 3.5mA, overflow 20.5mA) 21mA 4 mA = -50 °C, 20 mA = 150 °C (wide temperature range can be parameterized) Řmax=[(UB – 6V) / 0.021 A] Ω high-resolution OLED display 0.96 inches 0° or 180° 4 digits -99.9 to +999.9°C USB Type C



5x terminal connection 1.5 mm² commercially available USB Type C cable (no programming adapter necessary) windows application for configuration ("pmtKonfigTool")

technical data KMU 100

- operating temperature:
- operating voltage:
- current requirement:
- input:
- measuring range max.
- measuring span min.:
- measuring deviation:
- output:
- sensor break:
- standard configuration
- ambient temperature:
- electrical connection:
- configuration:

UB = 10..35VDC 4..20mA output PT100 2, 3, 4 wire -200°C..+650°C 10 K <+-0.1% of the final value 4-20mA (underflow 3.5mA, overflow 21mA) 22mA 4mA = -50°C, 20mA = 150°C (wide temperature range can be parameterized) operating temperature -40°C..85°C 6x screw terminals 1.5mm² PXU01 programming adapter Windows application for configuration ("PXU01")



technical data KMUS 100

- operating temperature:
- operating voltage: - current requirement:
- input:
- measuring range - measuring deviation:
- output:
- sensor break:
- standard configuration:
- electrical connection:
- configuration:

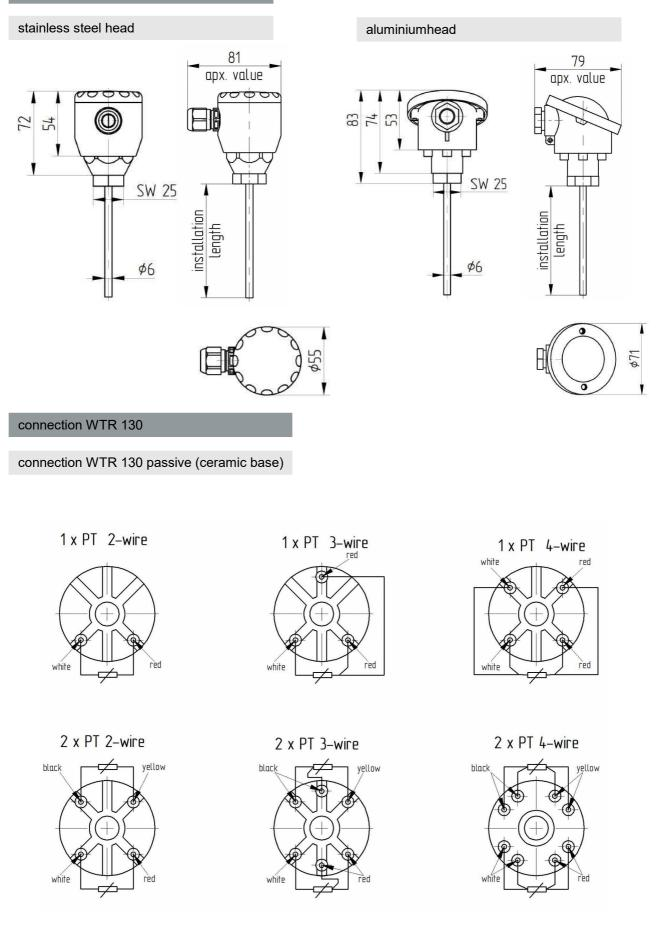
UB = 15..35 V DC max. 10mA PT100/PT1000 2-, 3-, 4-wire 12 measuring ranges, see page 3 <+-0.3% of measuring range 0..10V 3-wire >10V 0V = -20°C, 10V = 150°C 6 screw terminals 1.5mm2 DIP switch (12 different measuring ranges)



page 3

version 3.1.1

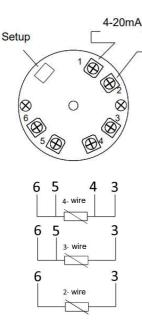
technical drawing WTR 130





connection WTR 130 with measuring transducer

WTR 130 with KMU 100



AB PT1000

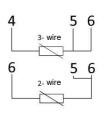
WTR 130 with DMU 100

V+ GND 0..10V

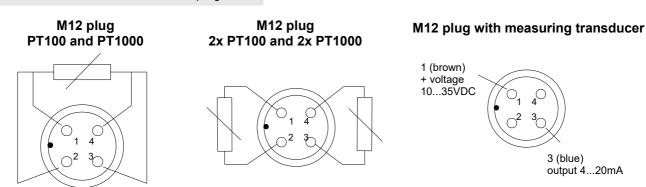
WTR 130 with KMUS 100



correction DIP-switch potentiometer



Connection WTR 130 with M12 plug



configuration

If the WTR 130 is used with a DMU 100, the DMU settings can be read out, graphically displayed and changed using the Windows software "pmtKonfigTool". The Windows software can be downloaded from the website www.promesstec.de. The connection between PC and MUFG-DMU can be established with a standard USB Type C cable.

If the WTR 130 is used with a KMU 100, the settings of the KMU can be read out, graphically displayed and changed using the PXU01 parameterization software kit. In addition to the software, the software kit also includes a programming adapter.

If the WTR 130 is used with a KMUS 100, the measuring range can be adjusted using four DIP switches. The measuring ranges are listed in the table below. There is also a correction potentiometer on the top of the head transmitter, which can be used to fine-tune the output voltage. A seal secures the potentiometer against accidental adjustment.

Nr.	Messbereich	DIP-Sch. 1 2 3 4
MB1:	- 20°C +150°C	1-1-1-1
MB2:	0°C + 50°C	0-1-1-1
MB3:	0°C +100°C	1-0-1-1
MB4:	0°C +200°C	0-0-1-1
MB5:	0°C +300°C	1-1-0-1
MB6:	0°C +400°C	0-1-0-1
MB7:	0°C +500°C	1-0-0-1
MB8:	0°C +600°C	0-0-0-1
MB9:	- 50°C + 50°C	1-1-1-0
MB10:	-100°C +100°C	0-1-1-0
MB11:	- 30°C + 70°C	1-0-1-0
MB12:	- 40°C + 60°C	0-0-1-0

Jumper = 1: plugged in, Jumper = 0: not plugged in

Attention: Only ranges 1..5 are available for Pt1000.



order-code WTR 130...

order example WTR 130-5-A-1A3-KMU (0-100 °C)

Anschlussköpfe					
-1 -2 -2W -3 -4 -5 -6 -15 -16	aluminiumhead, standard, aluminiumhead with flap lid, aluminiumhead with flap lid, aluminiumhead with flap lid, aluminiumhead with flap lid and snap closin aluminiumhead with high flap lid, stainless steel head standard with screw cap, stainless steel head standard with screw cap, stainless steel head hightened design stainless steel head hightened design	with screwing, with screwing, with screw connection, g, with screwing, with screwing, with screwing, with M12-plug, with M12-plug	protection class IP65 protection class IP65 protection class IP65 with window protection class IP65 with vindow protection class IP65 protection class IP69K protection class IP69K protection class IP69K		
mounting length (ML)					
-A50 mm mounting length-B100 mm mounting length-C160 mm mounting length-D200 mm mounting length-E250 mm mounting length-F300 mm mounting length-G350 mm mounting length-H400 mm mounting length-Kmounting length on customer`s request (please specify length)					
type of sensor and tolerance					
-1A2 -1A3 -1A4 -2A2 -2A3 -1A2/PT1000 -2A2/PT1000 -KX					
optional (several combinations possible)					
When using a m	easuring transducer, please specify the tempe	rature range!			
-KMU -2KMU -KMUS -DMU -MME -PS	MU with 2 head transmitters KMU 100 (420mA 2-wire), head increased design required MUS with head transmitter KMUS 100 (010V 3-wire) MU with digital measuring transducer DMU50 (420mA 3-wire, OLED display) only with aluminum connection head "2W" ME jacket measuring insert, vibration-proof				
accessories					
clamp screw fitting	gs				
-99-000197 -99-000199 -99-000512 -99-000198 -99-000196	 KVS6T-1/2" clamp screw fitting with screw-in thread, for 6mm sensor, clamping ring made of Teflon, material 1.4571 KVS6E-1/4" clamp screw fitting KVS6T-1/4" clamp screw fitting 				
M12-connection wires					
-101090 -101087	connection cable M12 angled, 4-pole, 5m PVC connection cable M12 straight, 4-pole, 5m PVC				
Other lengths available on request.					
For more accessories, see accessories data sheet.					
			version 3.1.1 page 5		